



www.hy-lok.com

Catalog No. H-110BV Feb. 2023

# 110 Series Ball Valves

**General Service** 





- Max allowable working pressure up to 3000 psig (206 bar) at 100°F (38°C)
- Material available in 316 SS, Brass, Monel Alloy 400, Hastelloy® C-276, Super Duplex
- Size from 1/4" to 2" (Tube & Pipe Thread)





Ball Valve 110 Series

### INTRODUCTION

110 Series ball valve is designed for most of the instrumentation.

This ball valve is the economical type and becomes very basic valve in most industrial work.

110 Series ball valve is a moderate-pressure valve for general service.

### **GENERAL**

### ■ Max Pressure & Temperature

Max allowable working pressure: 1000 psig (69bar) at 100°F (38°C) with PTFE seat

3000 psig (206bar) at 100°F (38°C) with PEEK seat (1/4" to 1")

Max allowable temperature : 450°F (232°C) with PTFE seat

450°F (232°C) with PEEK seat

## ■ Size & Range

Hy-Lok Tube End: 1/4" to 1" (6mm to 25mm)

Pipe Thread End: 1/4" to 2"

### Material

Valve body: 316 Stainless Steel, Brass, Monel Alloy 400, Hastelloy® C-276, Super Duplex

### Features

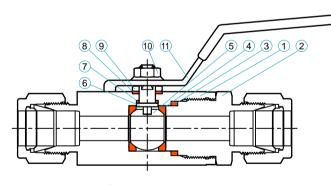
Leak-tight shut-off, Low torque for easy operation

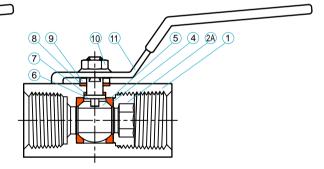
Blow-out proof stem, Bi-directional flow

Compact and economical design

Variety of end connections

Variety of Handle options : Butterfly, Oval, Push Turn, Self Locking, Key Lock Handle

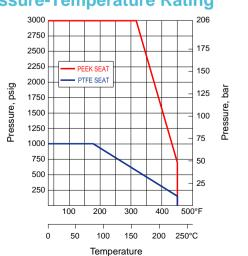




### ■ Materials of Construction

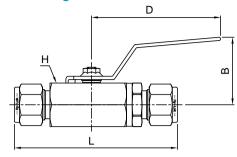
- materials of constitution							
Item	Description	Grade / ASTM Specification					
	Description	316 SS	Brass				
1	Body	316 SS / A479	Brass				
2	End Connection	316 SS / A479	Brass				
2A	Insert	316 Stainless Steel					
3	End Packing	Reinforced PTFE					
4	Seat	Reinforced PTFE or PEEK					
5	Ball	316 Stainless Steel	Size 1/4" ~ 1" : Brass Size 1 1/4" ~ 2" : 316 SS				
6	Stem	316 Stainless Steel					
7	Inner Packing	Reinforced PTFE					
8	Outer Packing	Reinforced PTFE					
9	Gland	Stainless Steel					
10	Lock Nut	Stainless Steel					
11	Lever Handle	Stainless Steel with PVC Coated(Red)					

## Pressure-Temperature Rating

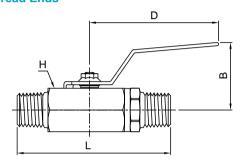


Ball Valve 110 Series

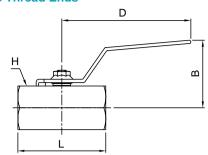
### **Hy-Lok Tube Fitting Ends**



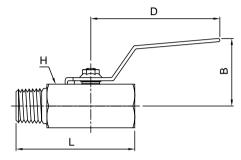
**Male Thread Ends** 



**Female Thread Ends** 



**Male to Female Thread Ends** 



# ■ Table of Dimensions

Basic	Valve O	Orifice		End Connections	Dimensions(mm)				Weight
Part No.	Size	(mm)	Cv		L	H(Hex.)	В	D	(kg)
BVH-6M				6mm Hy-Lok	79.5				0.12
BVH-4T				1/4" Hy-Lok	79.5				0.12
BVF-4N	1/4	5.0	0.84	1/4" Female NPT	40.0	17.0	31	60.0	0.07
BVM-4N				1/4" Male NPT	68.4				0.12
BVMF-4N				1/4" Male to Female NPT	48.2				0.08
BVH-8M				8mm Hy-Lok	90.0				0.20
BVH-10M				10mm Hy-Lok	90.0				0.21
BVH-6T	3/8	7.5	4.20	3/8" Hy-Lok	90.0	20.6	40		0.21
BVF-6N	] 3/0	7.5	4.20	3/8" Female NPT	45.0	20.6	40	80.0	0.12
BVM-6N				3/8" Male NPT	72.2				0.18
BVMF-6N				3/8" Male to Female NPT	56.2				0.15
BVH-12M			6.50	12mm Hy-Lok	99.0	27.0	42		0.34
BVH-8T		9.0		1/2" Hy-Lok	99.0				0.34
BVF-8N	1/2			1/2" Female NPT	54.5				0.21
BVM-8N				1/2" Male NPT	96.1				0.35
BVMF-8N				1/2" Male to Female NPT	68.0				0.26
BVH-16M				16mm Hy-Lok	109.0				0.49
BVH-10T				5/8" Hy-Lok	109.0				0.49
BVF-12N	3/4	12.5	8.00	3/4" Female NPT	61.0	32.0	51	100.0	0.31
BVH-12T	3/4		6.00	3/4" Hy-Lok	110.0				0.50
BVM-12N				3/4" Male NPT	96.1				0.49
BVMF-12N				3/4" Male to Female NPT	71.0				0.36
BVH-25M				25mm Hy-Lok	134.0	38.1	55		0.86
BVH-16T		1 16.0	16.0 25.00	1" Hy-Lok	134.0				0.86
BVF-16N	1			1" Female NPT	76.0				0.48
BVM-16N	1			1" Male NPT	119.8				0.83
BVMF-16N				1" Male to Female NPT	91.0				0.61
BVF-20N	1 1/4	21.0	-	1 1/4" Female NPT	89.0	50.0	65	151.0	1.06
BVF-24N	1 1/2	24.0	-	1 1/2" Female NPT	95.0	55.0	68	151.0	1.25
BVF-32N	2	32.0	-	2" Female NPT	110.0	70.0	73	151.0	2.22

Dimensions shown with Hy-Lok nuts in finger-tight position, where applicable.

All dimensions are in millimeters reference only, subject to change

**Ball Valve** 110 Series

# **Handle Option**

# Butterfly & Oval Handle





Butterfly & Oval Handle available for better installation in a restricted space.

- Handle Material: Butterfly - Zinc with Nickel Plated Oval - Dielectric Nylon(Black)

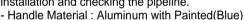
# Self Locking Handle

The handle can be self locked in the open and closed position.

- Handle Material: Stainless Steel with PVC(Red)

# Key Lock Handle

The Master key shall be inserted into the handle to operate the valve. It can prevent any incidents and accidents occurred by incorrect operation of an unskilled or unauthorized person during the installation and checking the pipeline.



#### **Option of Locking Function**

Option	Locking Function			
Οριίστ	Open Position	Close Position		
Open/Close (Standard)	Lock	Lock		
Normal Close	Unlock	Lock		
Normal Open	Lock	Unlock		

### ■ Push Turn Handle

Locked in normal position(open or close) for safety. The handle is not operated unless it is pushed down at the normal position.

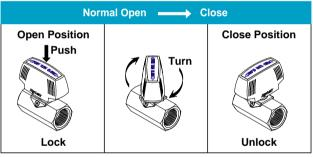
Handle Material : Dielectric Nylon(Black)



### **Normal Close Operation**

Normal Close ——— Open				
Close Position  Push		Open Position		
	Turn			
Lock		Unlock		

### **Normal Open Operation**



### Ordering Number for Handle Kits

Valve Size	Lever	Butterfly	Oval	Self Locking	① Key Lock	① Push Turn
1/4	BVHD-1/4	BVBHD-1/4	KIT-BVNHD-1/4	XBVHD-1/4-SL	-	-
3/8	BVHD-3/8	BVBHD-3/8	KIT-BVNHD-3/8	XBVHD-3/8-SL	-	-
1/2	BVHD-1/2	BVBHD-1/2	KIT-BVNHD-1/2	XBVHD-1/2-SL	KIT-BVKHD-1/2	② KIT-BVPTHD-1/2-XX
3/4	BVHD-3/4	BVBHD-3/4	KIT-BVNHD-3/4	XBVHD-3/4-SL	KIT-BVKHD-3/4	-
1	BVHD-1	BVBHD-1	KIT-BVNHD-1	XBVHD-1-SL	KIT-BVKHD-1	-
1 1/4	BVHD-20	-	-	XBVHD-20-SL	-	-
1 1/2	BVHD-24	-	•	XBVHD-24-SL	-	-
2	BVHD-32	-	=	XBVHD-32-SL	-	-

Note: 1) This is not interchangeable with other option handles.

② For locking option as per handle position [XX: NC(Normal Close), NO(Normal Open)], Example: KIT-BVPTHD-1/2-NC

# Ordering Information



Valve Designator





Size Designator

4T - 1/4'

8T - 1/2"

16T - 1"

Tube







Sour Gas Designator

• Nil - without(Standard)



• BRAS

MONE

• C276

• F53

**Body Material Designator** • S316 316 Stainless Steel

Brass

Monel Alloy 400

Super Duplex

Hastelloy® C-276

#### End Connector Designator

- H Hy-Lok Tube Fitting
- F Female Pipe Thread

#### Seat Material Designator • Nil - PTFF

4N - 1/4"

8N - 1/2"

• 12N - 3/4"

NPT

• 6M - 6mm • 16N - 1"

• 25M - 25mm • 32N - 2"

• 12M - 12mm • 24N - 1 1/2"

• PK - PEEK

#### • SOG - NACE MR-01-75

- Handle Designator • Nil - Lever Handle
- Butterfly Handle
- N - Oval Handle
- Self Locking Handle • SL
- KXX Key Lock Handle ( K : Standard, KNC : Normal Close, KNO : Normal Open )
- PTXX Push Turn Handle ( PTNC : Normal Close, PTNO : Normal Open )